# GAM Health Innovation Equity A USD Inc

Marketing Material - Data as of 30.04.2022

NAV per share USD 380.83

#### **Fund description**

#### Investment objective and overview

The fund seeks to achieve long-term capital growth by investing globally in innovation-driven companies active in all health-care sub-sectors (pharmaceuticals, biotechnology, health-care services & supplies, medical technology, specialty pharmaceuticals and generics). The actively managed fund is suitable for equity investors with a long-term horizon and appropriate risk awareness who wish to complement their portfolio with a concentrated investment in the health-care sector.

### Opportunities

The Fund invests in a broadly diversified equity universe and seeks opportunities for returns wherever they exist.

The Fund gives investors easy access to the emerging markets. Many of these countries may offer attractive potential returns in various asset

The Fund gives access to an actively managed portfolio of equities in the health-care sector.

The objective is to identify the potential investments that, in the Investment manager's opinion, are most attractive and to generate interesting and profitable opportunities for investors.

A highly qualified and experienced management team actively manages the Fund on the basis of a fundamental valuation approach.

Capital at Risk: all financial investments involve an element of risk. Therefore, the value of the investment and the income from it will vary and the

initial investment amount cannot be guaranteed.

Concentration Risk: concentration in a limited number of securities and industry sectors may result in more volatility than investing in broadly

Currency Risk - Non Base Currency Share Class: non-base currency share classes may or may not be hedged to the base currency of the Fund. Changes in exchange rates will have an impact on the value of shares in the Fund which are not denominated in the base currency. Where hedging strategies are employed, they may not be fully effective.

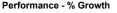
Equity: investments in equities (directly or indirectly via derivatives) may be subject to significant fluctuations in value

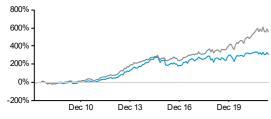
Liquidity Risk: some investments can be difficult to sell quickly which may affect the value of the Fund and, in extreme market conditions, its ability to meet redemption requests

Market Risk / Emerging Markets: emerging markets will generally be subject to greater political, market, counterparty and operational risks. Single Country Risk: investment in companies of a single country may be subject to greater political, social, economic and tax risks and may be more volatile than investments in more broadly diversified funds. Local tax law may change retrospectively and without notice.

#### **Fund performance**

Performance in %	Cumulative							Annualised		
	YTD	1M	3M	1Y	3Y	5Y	Since launch	3Y	5Y	Since launch
Fund	-5.85	-4.81	0.46	-3.73	14.80	23.56	308.21	4.71	4.32	10.37
Benchmark	-7.84	-4.63	-0.49	5.59	46.63	71.70	556.17	13.61	11.40	14.11
Rolling performance										
Apr - Apr (%)		2017 - 2	2018	2018 - 2	019	2019 - 2	020	2020 - 2021	20	21 - 2022
Fund			7.68	-(	0.05	4	4.64	13.97		-3.73
Benchmark			8.12		3.31	15	5.58	20.15		5.59





## Fund statistics\*

Fund	Benchmark
16.24	15.21
0.96	n.a.
0.92	n.a.
0.23	0.78
7.17	n.a.
	16.24 0.96 0.92 0.23

\*\*Risk free rate is Average USD 1 Month

Deposit Rate

## Calendar year performance



Key to charts and tables:

Fund: GAM Health Innovation Equity A USD Inc Benchmark: MSCI World/HealthCare in USD Net Total Return

Past performance is not an indicator of future performance and current or future trends. The performance values refer to the net asset value and are calculated without the commission and costs incurred on issue, redemption or swapping (e.g. transaction and custody costs of the investor). The fund does not include the security of capital which is characteristic of a deposit with a bank or building society. The indications are based on figures denominated in USD. If this currency is different from the currency of the country in which the investor is resident, the return may increase or decrease

Before subscribing, please read the prospectus and the KIID which are available at www.gam.com or from your distributor.

Benchmark: NASDAQ Biotechnology from 01.03.2009 to 27.11.2013. As of 29.11.2013 the JB Biotech Fund was repositioned as JB Health Innovation Fund with the investment policy and the investment process being adjusted accordingly. Performance before 29.11.2013 refers to the values of the JB Biotech Fund.

#### Risk profile



#### **Fund facts**

Fund management company: GAM (Luxembourg)

Investment management company: GAM Investment Management (Switzerland) AG Fund managed by: Christophe Eggmann Legal structure: SICAV (LU) - Partie I

Domicile: Luxembourg
Benchmark: MSCI World/HealthCare in USD Net

Total Return

IA Sector: North America

Inception date of the fund: 31.01.2008 Inception date of the class: 31.01.2008 Total fund assets: USD 73.48 m Base currency of the class: USD Currency hedging: not hedged against base

currency

Dealing day: Daily Subscriptions (Cut off): Daily (15:00 CET) Redemptions (Cut off): Daily (15:00 CET)
Management fee: 1.60%

Please see the current fund prospectus for further details on fees and charges. Ongoing charge: 1.79%, 31.12.2021 ISIN: LU0329426521

Bloomberg: JMBIODA LX SEDOL: B3CQN07 Valoren: 3505525 Data sources: RIMES

#### **Contact details**

GAM (Luxembourg) S.A Grand-Rue 25 1661 Luxembourg Tel: +352 26 48 44 01

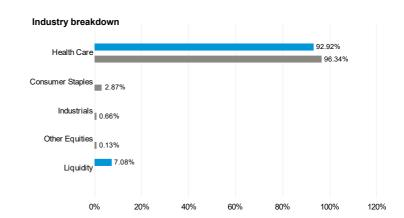
For updates on this fund see www.gam.com. Access may be subject to certain restrictions



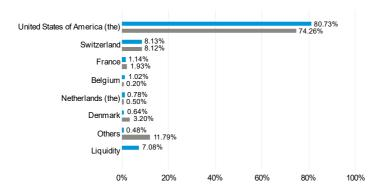
#### **Asset allocation**

#### Top 10 holdings

Name	% of Fund
UnitedHealth Group Inc	8.23
Bristol-Myers Squibb Co	7.83
Johnson & Johnson	6.16
Roche Holding AG	4.57
Anthem Inc	4.40
Medtronic PLC	4.20
AbbVie Inc	3.82
Cigna Corp	3.75
Abbott Laboratories	3.41
Thermo Fisher Scientific Inc	3.12
Total	49.49



#### Geographic breakdown



Key to charts and tables:

Fund: GAM Health Innovation Equity A USD Inc

Benchmark: MSCI World/HealthCare in USD Net Total Return

Allocations and holdings are subject to change. Past performance is not an indicator of future performance and current or future trends.

### **Glossary**

Risk rating: the risk indicator is based on the volatility of the Fund's performance over the last 5 years. Where 5 years' performance history is not available the data is supplemented by proxy fund, benchmark data or a simulated historical series as appropriate. This profile is determined using historical data, as such may not be a reliable indication for the future risk profile. It is not guaranteed and may shift over time. The lowest category does not mean 'risk free'.

Ongoing charge: the ongoing charge is a measure of the annual expenses incurred by a fund and is expressed as a percentage. It allows an accurate comparison of the costs of funds from different companies to be made.

### Important legal information

Source: GAM, unless otherwise stated, (Where applicable and, unless otherwise noted, performance is shown net of fees, on a NAV to NAV basis). GAM has not independently verified the information from other sources and GAM, gives no assurance, expressed or implied, as to whether such information is accurate, true or complete. This document is not intended for distribution, but in the contract of t



prospectus and the Norwegian version of the KIID can be obtained, free of charge, on the internet at www.gam.com.PORTUGAL: The English version of the prospectus and the Portuguese version of the KIID can be obtained, free of charge, on the internet at www.gam.com.SPAIN: The legal documents can be obtained in English, respectively for the KIID in Spanish, free of charge, from the Paying Agent in Spain, ATL 12 Capital Inversiones A.V., S.A., Montalbán 9, 28014 Madrid or on the internet at www.gam.com. SWEDEN: The English version of the prospectus and the Swedish version of the KIID can be obtained free of charge from the Paying Agent, MFEX Mutual Funds Exchange AB, Linnégatan 9-11, SE-114 47 Stockholm or on the internet at www.gam.com.SWITZERLAND: The legal documents can be obtained in German, free of charge, from the Swiss Representative: GAM Investment Management (Switzerland) Ltd., Hardstrasses 201, Postfatan, CH-8037 Zurich or on the internet at www.gam.com. Paying Agent is State Street Bank International GmbH, Munich, Zurich Branch, Beethovenstrasses 19, CH-8027 Zurich UNITED KINGDOM: As far as UCITS described herein are recognised schemes under section 264 of the Financial Services and Markets Act 2000: Copies of the legal documents can be obtained in English, free of charge, from the Facilities Agent GAM Sterling Management Limited, 8 Finsbury Circus, London EC2M 7GB (authorised and regulated by the FCA) or on the internet at www.gam.com. Investments in the funds are not protected by the Financial Services Compensation Scheme. HONG KONG: In Hong Kong, this material is restricted to professional investors (as defined in the Securities and Futures Ordinance (Cap 571)) only. JAPAN: In Japan, the funds mentioned herein are not registered for public sale or private placement (except for some of the funds, if applicable) pursuant to the Law on Investment Trusts and Investment Companies and shall not be disclosed publicly pursuant to the Financial Instruments and Exchange Law (the "FIEL"). Therefore, none of the