Allianz Income and Growth

Allianz Global Investors Fund AT / AM





Overall Morningstar Rating™

Investment Objective

The Fund aims at long-term capital growth and income by investing in United States of America ("US") and/or Canadian corporate debt securities and equities.

Performance Overview


Indexed Performance over 5 Years (Bid–Bid)




Performance History	Year to Date	1 Month	3 Months	6 Months	1 Year	3 Years (p.a.)	5 Years (p.a.)	Inception (p.a.)
Bid-Bid (%)	0.30	-5.62	-3.18	-0.36	2.49	6.15	5.08	7.43
Offer–Bid ² (%)	-4.71	-10.34	-8.02	-5.35	-2.63	4.35	4.00	6.64


Portfolio Analysis

Asset Allocation (%)









Sector Allocation - Equities / Equity Securities (%)

IT 292
HEALTHCARE 1149
CONS. DISC. 138
INDUSTRIALS 120
COMMUNICATION SERVICES 10.1
CONS. STAPLES 148
FINANCIALS 44
ENERGY 42
MATERIALS 115
OTHERS 07
LIQUIDITY 44

Top 5 Holdings - High Yield Bonds ³	Sector	%
HCA INC 7.5% 02/15/22	HEALTHCARE	0.3
UNITED RENTALS NORTH AM 5.5% 07/15/25	SUPPORT - SERVICES	0.3
ZAYO GROUP LLC/ZAYO CAP 5.75% 01/15/27	TELECOM SERVICES	0.3
ALLY FINANCIAL INC 5.75% 11/20/25	BANKING	0.3
DELL INT LLC / EMC CORP 7.125% 06/15/24	TECHNOLOGY & ELECTRONICS	0.3
Top 5 Holdings - Convertible Bonds ³	Sector	%
WELLS FARGO & COMPANY 7.5% 12/31/49	FINANCIALS	0.6
ILLUMINA INC 0% 08/15/23	HEALTHCARE	0.5
BECTON DICKINSON AND CO 6.125% 05/01/20	HEALTHCARE	0.5
PALO ALTO NETWORKS 0.75% 07/01/23	IT	0.4
WORKDAY INC 0.25% 10/01/22	IT	0.4
Top 5 Holdings - Equities / Equity Securities ³	Sector	%
APPLE INC	IT	1.0
MICROSOFT CORP	IT	1.0
VISA INC	IT	1.0
AMAZON.COM INC	CONS. DISC.	0.9
ALPHABET INC	IT	0.9

Statistics Summary

Average Coupon - Convertible Bonds	2.34%
Average Coupon - High Yield Bonds	6.21%
Effective Duration - High Yield Bonds	4.18 years
Yield to Maturity - High Yield Bonds	6.85%
Dividend Yield - Equities / Equity Securities	1.46%

Dividend History	Dividend / Share	Annualised Dividend Yield	Ex-Dividend Date
Class AM (USD) Dis.	USD 0.06600	9.41% 4	15/10/2018
	USD 0.06600	9.00% 4	17/09/2018
Class AM (H2-AUD) Dis.	AUD 0.06600	9.48% 4	15/10/2018
	AUD 0.07017	9.67% 4	17/09/2018
Class AM (H2-EUR) Dis.	EUR 0.04517	6.70% 4	15/10/2018
	EUR 0.04933	7.03% 4	17/09/2018
Class AM (H2-GBP) Dis.	GBP 0.05350	8.10% 4	15/10/2018
	GBP 0.05767	8.37% 4	17/09/2018
Class AM (H2-RMB) Dis.	CNY 0.08267	13.15% 4	15/10/2018
	CNY 0.08267	12.55% 4	17/09/2018
Class AM (H2-SGD) Dis.	SGD 0.06183	9.09% 4	15/10/2018
	SGD 0.06183	8.69% 4	17/09/2018
Class AM (H2-CAD) Dis.	CAD 0.06183	9.40% 4	15/10/2018
	CAD 0.06183	8.98% 4	17/09/2018
Class AM (H2-NZD) Dis.	NZD 0.07017	11.32% 4	15/10/2018
	NZD 0.07017	10.79% 4	17/09/2018
Class AM (H2-JPY) Dis.	JPY 13.55000	8.86% 4	15/10/2018

Past payout yields do not represent future payout yields and payments. Historical payments may comprise of distributable income or capital, or both (for further details, please refer to our website).

Fund Details

	Class AT (USD) Acc.	Class AT (H2-EUR) Acc.	Class AM (USD) Dis.	Class AM (H2-AUD) Dis.	Class AM (H2-EUR) Dis.	Class AM (H2-GBP) Dis.
Fund Manager			Doug I	Forsyth		
Fund Size ⁵			USD 31,	456.42m		
Base Currency			US	SD		
Number of Holdings		597 (High Yield	Bonds: 273, Convertible E	Bonds: 243, Equities / Equ	iity Securities: 81)	
Initial Fee	Up to 5%	Up to 5%	Up to 5%	Up to 5%	Up to 5%	Up to 5%
Eligible Investment Scheme ⁶	SRS	SRS	SRS	SRS	SRS	SRS
All-in-Fee ⁷	1.50% p.a.	1.50% p.a.	1.50% p.a.	1.50% p.a.	1.50% p.a.	1.50% p.a.
Total Expense Ratio ⁸	1.55%	1.55%	1.55%	1.55%	1.55%	1.55%
Unit NAV	USD 16.46	EUR 114.14	USD 8.62	AUD 8.56	EUR 8.17	GBP 8.07
Inception Date	18/11/2011	12/08/2014	16/10/2012	15/10/2012	02/05/2013	02/05/2013
Dividend Frequency	N/A	N/A	Monthly	Monthly	Monthly	Monthly
ISIN Code	LU0689472784	LU1070113664	LU0820561818	LU0820562030	LU0913601281	LU0820562386
Bloomberg Ticker	ALLIGAT LX	ALLIATH LX	ALLIGAM LX	ALLIGAH LX	ALZAH2E LX	ALZAH2G LX
Cumulative Returns (%)						
Year to Date	0.30	-1.87	0.25	0.13	-1.92	-1.22
1 Year	2.49	-0.16	2.48	2.32	-0.12	0.68
3 Years	19.62	13.38	19.72	21.59	13.28	16.02
5 Years	28.09	-	28.02	36.04	21.12	24.63
Since Inception	64.60	14.14	48.09	62.26	28.92	32.84
Annualised Returns (%)						
3 Years (p.a.)	6.15	4.27	6.18	6.73	4.24	5.08
5 Years (p.a.)	5.08	_	5.06	6.35	3.91	4.50
Since Inception (p.a.)	7.43	3.18	6.72	8.34	4.73	5.30

	Class AM (H2-RMB) Dis.	Class AM (H2-SGD) Dis.	Class AM (H2-CAD) Dis.	Class AM (H2-NZD) Dis.	Class AM (H2-JPY) Dis.		
Fund Manager			Doug Forsyth				
Fund Size ⁵	USD 31,456.42m						
Base Currency			USD				
Number of Holdings		597 (High Yield Bonds: 273	3, Convertible Bonds: 243, Equ	uities / Equity Securities: 81)			
Initial Fee	Up to 5%	Up to 5%	Up to 5%	Up to 5%	Up to 5%		
Eligible Investment Scheme ⁶	SRS	SRS	SRS	SRS	SRS		
All-in-Fee ⁷	1.50% p.a.	1.50% p.a.	1.50% p.a.	1.50% p.a.	1.50% p.a.		
Total Expense Ratio ⁸	1.55%	1.55%	1.55%	1.55%	N/A		
Unit NAV	CNY 7.86	SGD 8.35	CAD 8.08	NZD 7.68	JPY 1,872.92		
Inception Date	14/06/2013	01/07/2013	02/05/2013	02/12/2013	04/09/2018		
Dividend Frequency	Monthly	Monthly	Monthly	Monthly	Monthly		
ISIN Code	LU0820562469	LU0943347566	LU0820562113	LU0994605391	LU1861127170		
Bloomberg Ticker	ALZAH2R LX	ALIGH2S LX	ALZAH2C LX	ALAMH2N LX	ALAMH2J LX		
Cumulative Returns (%)							
Year to Date	1.42	-0.33	-0.34	0.31	-		
1 Year	4.00	1.75	1.80	2.49	-		
3 Years	27.85	18.83	17.91	22.88	-		
5 Years	42.60	27.54	27.51	-	-		
Since Inception	52.20	36.48	36.49	37.57	-		
Annualised Returns (%)							
3 Years (p.a.)	8.53	5.92	5.65	7.11	-		
5 Years (p.a.)	7.36	4.99	4.98	-	-		
Since Inception (p.a.)	8.12	6.01	5.82	6.71	-		

Source: All fund data quoted are Allianz Global Investors/IDS GmbH/Morningstar, as at 31/10/2018, unless stated otherwise

Fund performance is calculated in the respective fund currency with gross dividends re-invested. Investment returns are denominated in the respective base currency. SGD based investors are exposed to non-SGD foreign exchange fluctuations.

- Source: Morningstar, as at 30/09/2018. Copyright © 2018 Morningstar Asia Limited ("Morningstar"). All Rights Reserved. The information contained herein: (1) is proprietary to Morningstar and/or its content providers; (2) may not be copied or distributed; and (3) is not warranted to be accurate, complete or timely. Neither Morningstar nor its content providers are responsible for any damages or losses arising from any use of this information. Past performance is no guarantee of future results.
- "Offer-Bid" performance data takes into account 5.00% of the initial fee of the investment.
- 3) Securities may be held directly or indirectly via other investment vehicles.
- Annualised Dividend Yield = $[(1 + Dividend Per Share / Ex-Dividend Date NAV)^{12} 1] X 100. The annualised dividend$ 4) yield is calculated based on the latest dividend distribution with dividend reinvested, and may be higher or lower than the actual annual dividend yield. Positive distribution yield does not imply positive return. Dividend is not guaranteed.
- The Fund size quoted includes all share classes of the Fund.
- Investment using Supplementary Retirement Scheme ("SRS") monies is only applicable to investors in Singapore.
- 7) The All-in-Fee includes the expenses previously called management and administration fees.
- Total Expense Ratio (TER): Total cost (except transaction costs) charged to the Fund during the last financial year expressed as a ratio of the Fund's average NAV. For share classes that have been incepted for less than one year as at 8) close of the last financial year (please refer to the Inception Date in the Fund Details table), the TER will be annualised. For share classes incepted after the close of the last financial year, the TER will be reflected as N/A.

Information herein is based on sources we believe to be accurate and reliable as at the date it was made. We reserve the right to revise any information herein at any time without notice. No offer or solicitation to buy or sell securities and no investment advice or recommendation is made herein. In making investment decisions, investors should not rely solely on this material but should seek independent professional advice. However, if you choose not to seek professional advice, you should consider the suitability of the product for yourself. Past performance of the fund manager(s) and the fund is not indicative of future performance. Prices of units in the Fund and the income from them, if any, may fall as well as rise and cannot be guaranteed. Distribution payments of the Fund, where applicable, may at the sole discretion of the Manager, be made out of either income and/or net capital gains or capital of the Fund. As a result of the payment, the Fund's net asset value is expected to be immediately reduced. The dividend yields and payouts are not guaranteed and might change depending on the market conditions or at the Manager's discretion; past payout yields and payments do not represent future payout yields and payments. Investment involves risks including the possible loss of principal amount invested and risks associated with investment in emerging and less developed markets. The Fund may invest in financial derivative instruments and/or structured products and be subject to various risks (including counterparty, liquidity, credit and market risks etc.). Investing in fixed income instruments (if applicable) may expose investors to various risks, including but not limited to creditworthiness, interest rate, liquidity and restricted flexibility risks. Changes to the economic environment and market conditions may affect these risks, resulting in an adverse effect to the value of the investment. During periods of rising nominal interest rates, the values of fixed income instruments (including short positions with respect to fixed income instruments) are generally expected to decline. Conversely, during periods of declining interest rates, the values are generally expected to rise. Liquidity risk may possibly delay or prevent account withdrawals or redemptions. Past performance, or any prediction, projection or forecast, is not indicative of future performance. Investors should read the Prospectus obtainable from Allianz Global Investors Singapore Limited or any of its appointed distributors for further details including the risk factors, before investing. This material has not been reviewed by the Monetary Authority of Singapore (MAS). MAS authorization/recognition is not a recommendation or endorsement. The issuer of this material is Allianz Global Investors Singapore Limited (12 Marina View, #13-02 Asia Square Tower 2, Singapore 018961, Company Registration No. 199907169Z)





